

2007 Technical and Maintenance C o n f e r e n c e

Trends m Tyre Technology



Mr Peter Heatley – Michelin Mr Allan Sutton – Goodyear Dunlop Tyres Mr Kevin Buschert – Hedrickson Asia Pacific Mr Phil Burnett – Bridgestone Mr Scott Finemore – Advantage Tyres

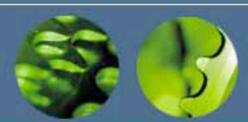


2007 Technical and Maintenance C o n f e r e n c e

Peter Heatley - Michelin Product Marketing Manager - Truck



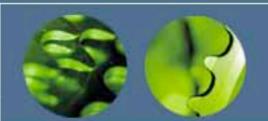
- Market legislation
- Dimension by market
- Benefits & evolution of new dimensions



Australia: GENERAL MASS LIMITS

AXLE	GROUP	LIMIT
STEER	SINGLE	6.0 T
DRIVE	BOGIE	16.5 T
TRAILER	TRI	20.0T

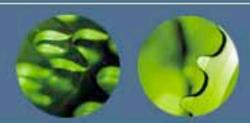
• An increase can be applied to these weights if the vehicle and operator complies with strict standards (HML)



Australia: NEW MASS LIMITS

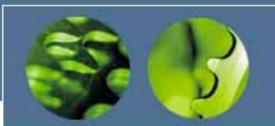
AXLE	GROUP	NEWLIMIT
STEER	SINGLE	6.0 T/6.5T
DRIVE	BOGIE	17.5 T
TRAILER	TRI	22.5T

- Other concessions are single drive group increase from 9.0 to 10.0T
- •Road train (with wide base single tyres) from 6.0 to 6.7 T
- •A manufacturer must not specify a tyre requiring greater than 825 Kpa (120psi) to meet axle load specification



Australia: Mass limits – axle groups

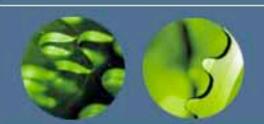
Axles and tyres	Maximum axle group load	
Single Steer - 2 tyres	6.0†	
Twin steer axle group 4 tyres	10.0t for non load sharing suspension 11.0t for load sharing suspension Single axle 4 tyres9.0t 9.0t when fitted to a pig trailer	
Tandem axle group Single tyres (4)	14.0t tyre width >450mm 13.3t tyre width <450mm but >375mm 11.0t tyre width <375mm	
Tandem axle group Dual tyres (8)	16.5t 16.5t when fitted to a pig trailer	
Tri-axle group Single tyres (6)	20.0t tyre width >375mm 18.0t when fitted to a pig trailer, tyre width >375mm 15.0t tyre width <375mm	
Tri-axle group Dual tyres (12)	20.0t 18.0t when fitted to a pig trailer	



Australian market sizes

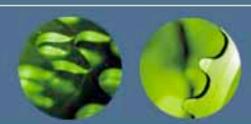
- Main sizes:
- Standard: 11R22.5 295/80R22.5
- 275/70R22.5

Wide single: 385/65R22.5



EU - Trailer Weight /axle or group of axles

- Simple non-driving axle : 10 t.
- 2 Axles Trailer:
 - d < 1.0 m : 11 t
 - 1.0 ≤ d < 1.3 m : 16 t
 - 1.3 ≤ d < 1.8 m : 18 t
 - $-1.8 \le d$: 20 t
- 3 Axles Trailer :
 - $-d \le 1.3 m$: 21 t
 - $-1.3 \le d \le 1.4 \text{ m}$: 24 t



EU - Rigid truck or prime mover axle weight

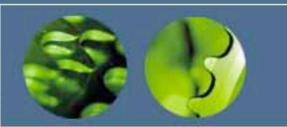
• Drive axle : 11.5 t

- 2 drive axles on rigid truck or tractor:
 < 1.0 m
 : 11.5 t
 - $-1.0 \le < 1.3 \text{ m} : 16 \text{ t}$
 - $-1.3 \le < 1.8 \text{ m}$: 18 t or 19 t when the driving axle is equipped with dual pneumatic tyres and suspensions pneumatic and that the maximum weight of each axle does not exceed 9.5 tonnes.



• 2 axles rigid truck : 18 t.

• 3 axles rigid truck : 25 t or 26 t when the driving axle is equipped with dual pneumatic tyres and suspensions pneumatic and that the maximum weight of each axle does not exceed 9.5 tonnes.



EU - Articulated vehicle - Total weight

- 2 axles rigid truck + 3 axles trailer : 40 t.
- 3 axles rigid truck + 2 or 3 axles trailer: 40 t.
- 2 axles prime mover + 2 axles semi-trailer :
 - 1.3 ≤ d ≤ 1.8 m : 36 t
 - 1.8 < d : 36 t + 2 t
- 2 axles prime mover + 3 axles semi-trailer : 40 t.
- 3 axles prime mover + 2 or 3 axles semi-trailer : 40 t.

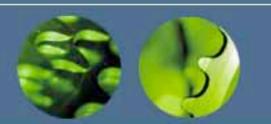


Main sizes: Standard: 13R22.5 - 315/80R22.5 - 385/65R22.5

Wide single: 495/45R22.5- 385/55R22.5 - 445/45R19.5



- 1. No restriction regarding tyre pressure
- 2. No axle load relationship to tyre section width
- 3. Tyre dimension match to axle load
- 4. Legislation can very if operating within a local jurisdiction



US – Weight limits

National Highway System regulations

- Single axle: 9t (20,000 lbs)
- Tandem axle: 15.5t (34,000 lbs)
- Gross vehicle weight: 36t (80,000 lbs)
- Federal bridge formula for load spread over bridges

W = 500(LN/N-1 + 12N+36)

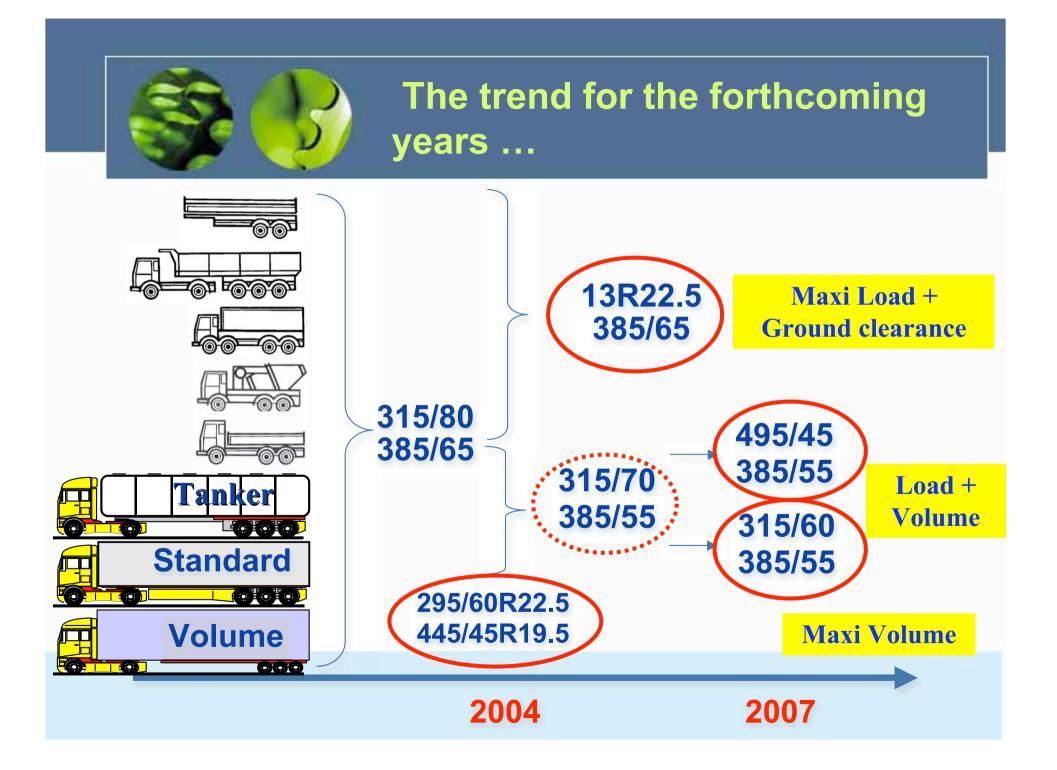


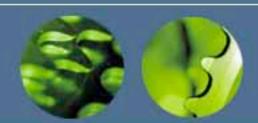
States legislate load limits outside of national system Limits vary from state to state (example below)

US State Axle Laws	Weight Limit
Front Axle	Max. 7,700 kg
Single Axle (dual tyres)	Max. 10,000 kg
Individual Axle with Single Tires (long combinations and combinations where semi-trailer is built after 2005) by axle's tyre width	
Less than 350 mm	Max. 6000 kg
350 < 375 mm	Max. 7000 kg
375 < 400 mm	Max. 7500 kg
400 mm or more	Max. 8000 kg



Main sizes: Standard – 11R22.5 - 275/80R22.5 – 275/80R24.5-11R24.5 Wide single – 425/65R22.5 - 445/50R22.5 - 455/55R22.5

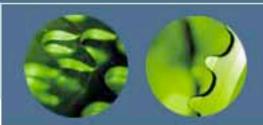




Conclusion

Tyre innovations offer:

- 1. Improved vehicle stability
- 2. Increased load volume for productivity benefits
- 3. Low rolling resistance for improved fuel consumption
- 4. Reduced noise levels
- Current legislation limits the choice of tyres to less innovative dimensions due to pressure regulation & load reduction for wide tyres



Thank you







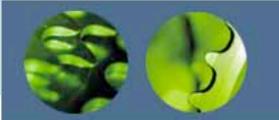






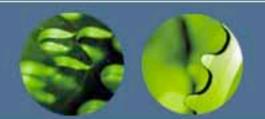
2007 Technical and Maintenance C o n f e r e n c e

Alan Sutton National Customer Engineering Manager Goodyear Dunlop Tyres



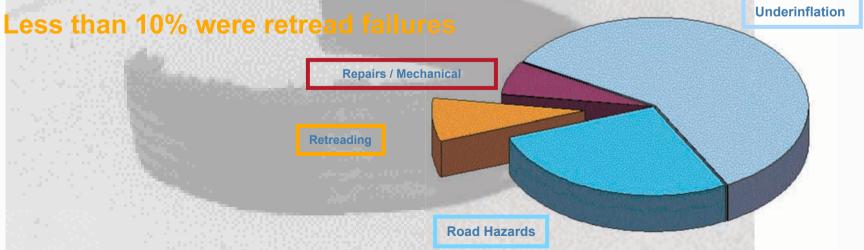
Overview

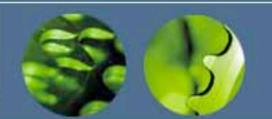
- Retreading
 - Myths
 - Benefits
- Puncture Sealing Tyres
 - How they work
- 6.5 Tonne Steer Axle Mass
 - Tyre Suitability
 - Options



Retreading *Roadside tyre pieces*

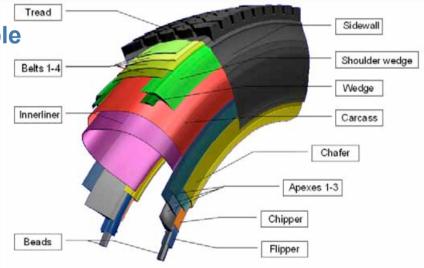
- Are roadside tyre pieces retreading failures?
 - Not usually
- The ATA (USA) investigated failed roadside tyres
 - Nearly 4,000 tyres were inspected
 - Over ¾ of truck tyre fragments were a result of either:
 - Under-inflation or
 - Road hazards

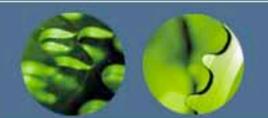




Retreading *Tyre Construction*

- A truck tyre weighs ~ 55kgs, 8kg of which is steel
 - New tyre raw materials consume 85 litres of oil
 - A retread consumes only 23 litres
- After the tread is worn out
 - the tyre casing is usually still serviceable
 - and has been designed to be retreaded
- Retreading is very efficient recycling
 - Maximises use of these resources





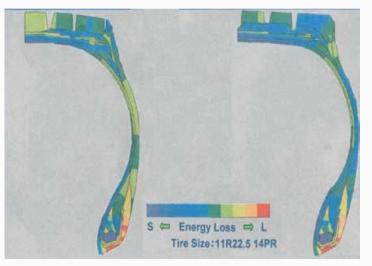
Retreading *New Tyre Technology*

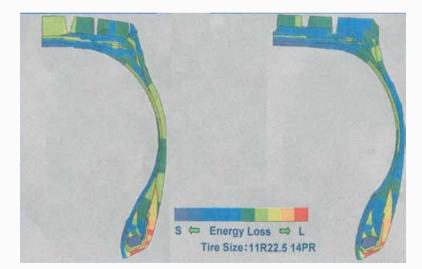
- New tyre technology complements retreading
 - Many new tyre technologies carry over to the retread

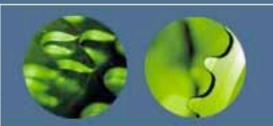
Original design

Optimised Design

- Colder colours show improved RR
- Also reduced casing strain





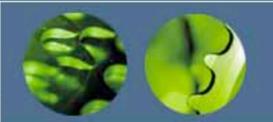


Retreading *New Tyre Technology*

Low rolling resistance (RR) Casing design significantly affects RR Tread pattern / compound = over 50% **Remainder is tyre casing design**

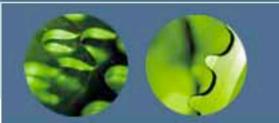
Optimising a tyre casing to improve RR (using FEA)

- Often improves casing life and
- retreadability
- RR improvements continue to provide
- gains when retreaded



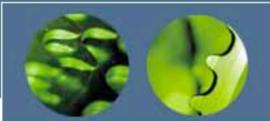
Retreading *Fleet Benefits*

- If you have purchased a premium tyre
 - You haven't only purchased the tread
 - The casing is designed for multiple tread lives
 - Retreading provides the best cpk
- Tyre disposal charges / levies
 - Europe has banned tyres (incl. shredded) from landfill
 - Disposal charges are increasing
 - Consider casing disposal in cpk calculations
- Raw material costs are increasing
 - Single-use, budget tyres will cost more
 - Retreads will become more and more cost-effective.



Retreading *Fleet Considerations*

- What tyres are you using now?
- Can you improve cpk?
- Where can retreads be put to best use in your fleet?
- Do you track casings from cradle grave?
- Do your casings receive necessary maintenance?
 - Regular pressure and tread depth checks
 - Driver care

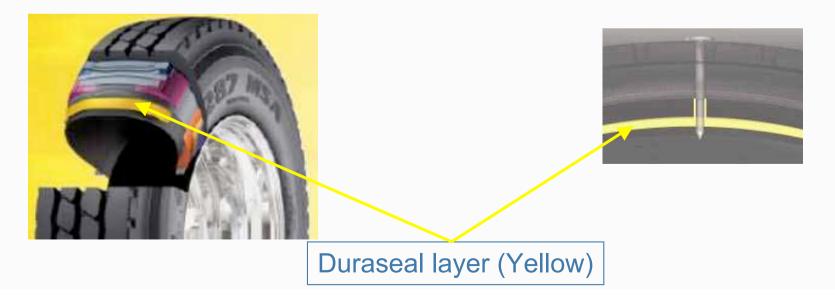


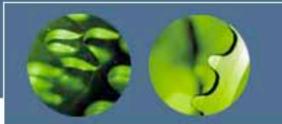
New Technology *Puncture Sealing Tyres*

Issue: Waste accounts suffering vehicle downtime due to punctures

Solution:

- Self-sealing tyres
- A sealant is built into the tyre that instantly seals tyre punctures
 - Seals punctures up to 6mm (in tread / crown)
 - No repair usually necessary
 - Can be retreaded (and continues to self-seal)
 - Development complete on sale

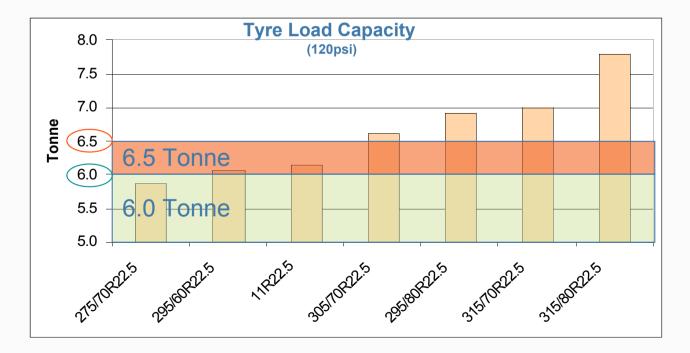


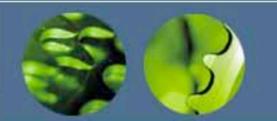


6.5 Tonne Steer Axle Mass Capacity of common sizes

At 6.0 tonne most sizes have some reserve capacity, however Some sizes, in particular low OD tyres, <u>cannot</u> carry 6.5 tonne

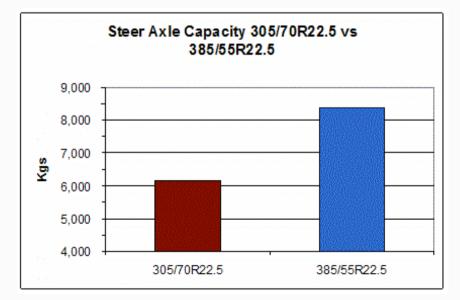
- Those that can, will:
 - Operate with less reserve capacity
 - Require higher inflation pressures





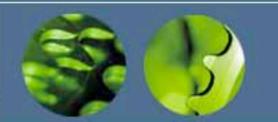
6.5 Tonne Steer Axle Mass Alternative Tyre Sizes

- New sizes have been developed:
 - For applications requiring high load capacity and low truck height
 - 385/55R22.5 Equal height of a 305/70R22.5



• 30% more load capacity





6.5 Tonne Steer Axle Mass Alternative Tyre Sizes

- New sizes have been developed:
 - For container transport
 - 355/50R22.5 Equal height of a 275/70R22.5 or 295/60R22.5
 - 20% more load capacity

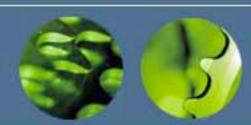




2007 Technical and Maintenance C o n f e r e n c e

Tyre Inflation/Systems & Tyre Inflation Monitoring

Kevin Buschert - B. Eng. Lead Engineer, Trailer – Hendrickson Asia Pacific



OVERVIEW

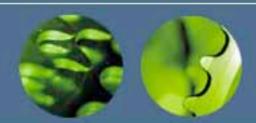
Tyre Inflation Systems

Purpose
Applications
Designs

Cost / Benefit Analysis

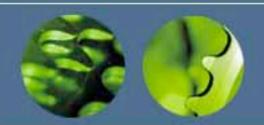
North American Experience

Australian Experience



Tyre Inflation Systems -Purpose

- Purpose
 - Change Tyre Pressure to suit load
 - Change Tyre Pressure to improve traction in various terrain
 - Maintain Tyre Pressure to reduce tire inspection time
 - Maintain Tyre Pressure to reduce risk of sudden tire failure
 - Maintain Tyre Pressure to reduce fuel consumption
 - Warn operator of significant leaks

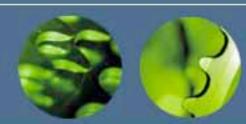


Tyre Inflation Systems -Applications

- Heavy Vehicle Applications
 - Military
 - On Highway
 - Off Highway
 - Prime Mover
 - Heavy Rigid
 - Semi Trailers
 - B Doubles, Dog Trailers, Dolleys, etc.

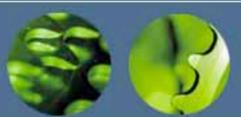
Tyre Inflation Systems -Designs

- Design Plumbing
 - External inflation hose
 - Steer, drive, lift, pusher, tag, trailer axles
 - In axle inflation hoses
 - Lift, pusher, tag, trailer
 - Pressurized Axle
- Design Pressure Control
 - Constant Pressure
 - Periodic Pressure checks / adjustment
 - Electronic control unit
 - Mechanical regulator



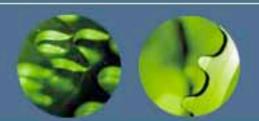
Cost / Benefit Analysis

- Cost
 - Varies by design type
- Benefits
 - Reduced risk of sudden tire failure
 - Reduced fuel consumption
 - Reduced tire maintenance costs
 - Increased tire life
 - Increased 'on road' time



Cost / Benefit Analysis

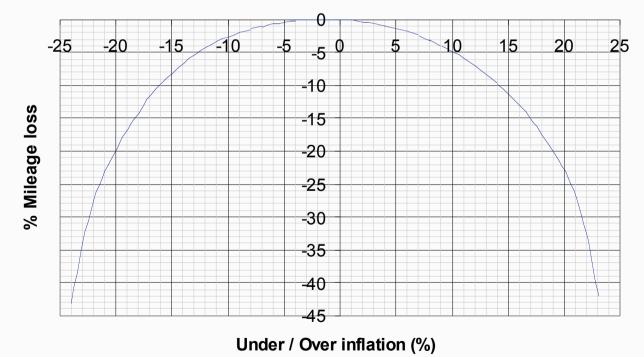
- North American Claims:
 - Only 44% of all truck tyres are within 5 psi of their target inflation (FMCSA PSV-04-0002)
 - 20% under-inflation reduces tyre carcas life by 30% (TMC RP235)
 - 15% under-inflation reduces fuel mileage by up to 2.5%
 - 90% of all tyre failures are directly related to underinflation
 - Only about 8% of drivers check tire pressure before each trip with a gauge

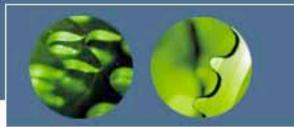


- Australian Market Claims
 - More severe road conditions
 - Higher average loads
 - Higher ambient temperatures increase tire sensitivity to incorrect tire pressure
 - Pressure loss ~ 2 psi / month assuming good tyre / rim seal



Influence of inflation pressure on tyre performance

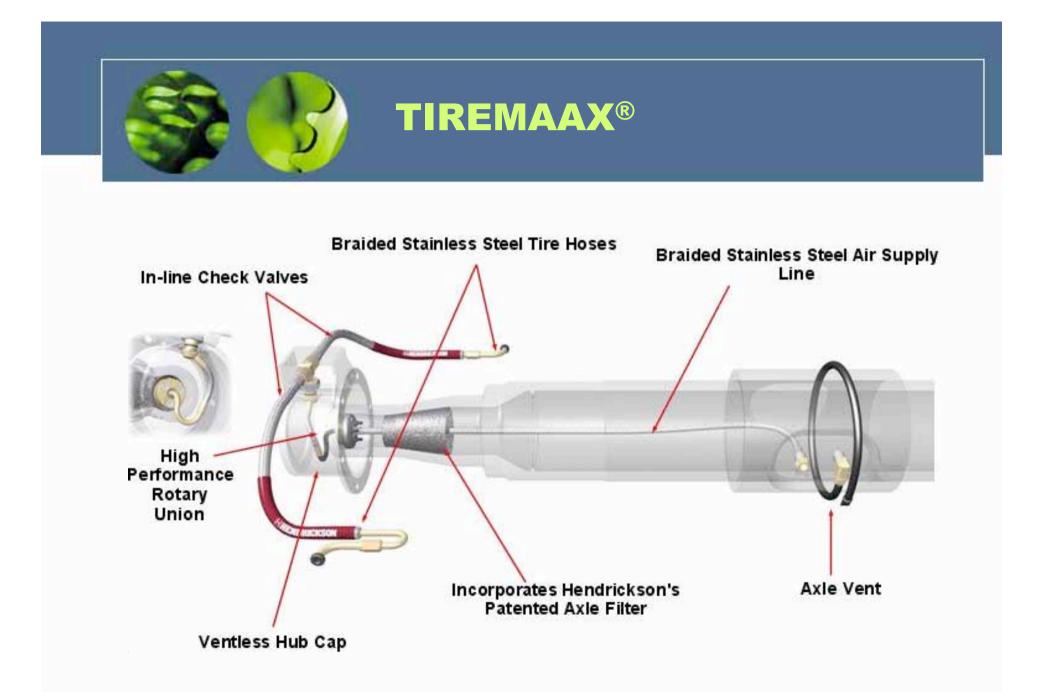


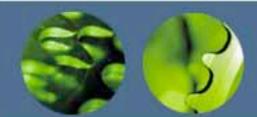




TIREMAAX[®] Tire Inflation System







TIREMAAX[®] – Features

- Incorporates patented axle-filter
- Axle is not pressurized



- Helps prevent contaminants from being forced into wheel-end
- Hendrickson axle ventilation system (Patent Pending)
 - Does not vent at wheel-end
 - Helps prevent foreign materials from being ingested into the wheel-end
 - Prevents wheel-end lubrication from exiting through hubcap

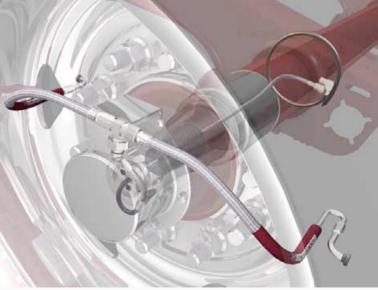


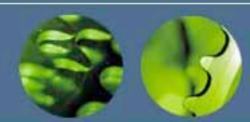
TIREMAAX® – Features

- Rotary union and lines are only pressurized when necessary

 Internal components last longer
- Lamp illuminates only when attention is required
- Leaks do not result in wheel-end pressurization
- System turns off if tyre blows

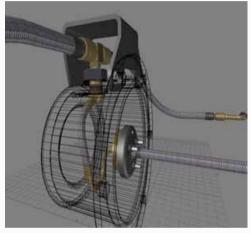







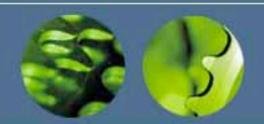
TIREMAAX® - Rotary Union

- High-performance ball bearings
 - Packaged design ensures seal concentricity
 - Bearings absorb axial loads instead of seals
- Specially designed seals to handle extreme temperature ranges
- No scheduled rotary connection replacement \
 - 7+ yr. life







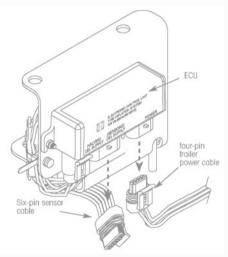


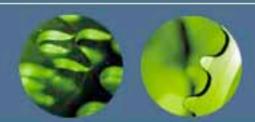
TIREMAAX[®] - Electronic Control Unit

- Electronic system provides significant advantages over a regulator based system
 - Disables the system to conserve air and prevent pressurizing the hub
 - Only pressurizes system while filling
 - Intelligent warning light alerts driver
 - LED on the controller assembly communicates target pressure, status and diagnostic codes





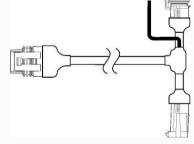




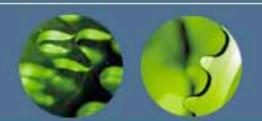
Installation

- Install controller onto frame rail
 or cross brace
- Plug in wiring harness, spice into trailer power supply.
- Mount the indicator light; run light wire



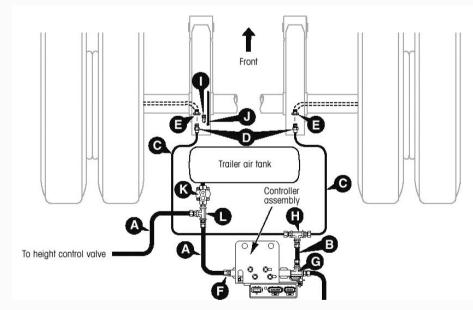






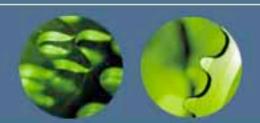
Installation

- Plumb air-line from PPV to controller
- Plumb air-lines from controller to axles





Install tyre hoses and T-guards

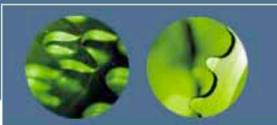


TIREMAAX[®] Specifications

Tire Pressure Setting Range	70 to 130 psi
Pressure Accuracy	+/- 1%
Pressure Check Interval	10 minutes
Recommended Operating Voltage	12 volts
Inflation Capacity	10 psi in appox. two minutes
Weight	2.8 kg (Axle)

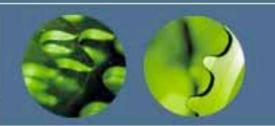
2007 Technical and Maintenance C o n f e r e n c e

Phil Burnard – Bridgestone Technical Field Service Mgr - NSW



Tyre maintenance, general principles.

- Aim = Maximise return on cost. By achieving even wear to give highest possible km run, while minimising fuel use.
- What sort of return?
 - Lowest cost per km : Quality tyres cost more but deliver higher km run with correct preventative maintenance. The big 3 also invest more in high technology, development and testing = lower rolling resistance = lower fuel use.
 - Good quality tyres with good alignment and regular maintenance, Cpk = prime mover and trailer Syd-Melb = 4c. Syd-Bris or Adel = 5c or Syd-Perth = 5.2c Intrastate regional = Local = 5 to 7c (retread on trailer tyres reduce cost by 20%)
 - Possible fuel reduction with lower rolling resistance tyres:
 - From my presentation last year: Low RR tyres on drive and trailer could save 7% in fuel, but it is hard to quantify in real operation. Some loss of tyre life by using lower tread depth tyres or wide single tyres.



NOW

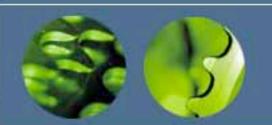
• What improvements in km return ? Customers doing everything right...

A generation ago (5 to 10 years in tyre terms)

 Linehaul
 Steer
 Drive
 Trailer
 Steer
 Drive
 Trailer

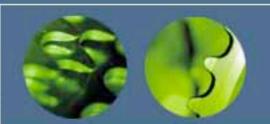
 Syd Melb
 140000
 250000
 250000
 190000
 300000
 300000

 Syd Bris / Adel
 100000
 200000
 200000
 140000
 250000
 250000

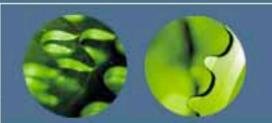


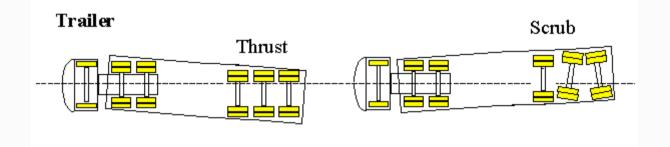
How to achieve best return = reduce the impact of influences on tyre wear.

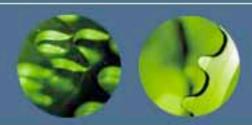
- 1. Pressure ; correct for the load, and maintained
- 2. Alignment,
- 3. Route; road camber, road surface, cross winds
- Truck set up HP, suspension condition (dampers (shocks) working and correct to stop excessive airbag bounce, lubrication),
- 5. Driver (right foot!) Smooth gear change, gradual take offs. Vastly improve fuel use also.



- 1. Pressure checking I'll cover shortly together with some new technology
- **2. Alignment**: Trucks have improved OE settings dramatically. Many are right from factory, but if they are not it is expensive. So check, or get a printout from OE.
- You need an aligner you can trust and know what they are doing.
- Get them to write down the camber, castor and toe settings
- They do move during service, so it is possible for minor changes, and of course component wear and driving over kerb etc occurs. when you get tyres rotated ask for someone to check for feathering or taper wear.
- Trailers cop a beating- align them! If trailers are off tracking, drivers may see it in mirror





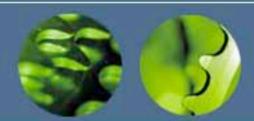


Alignment:

A general guide – all settings depend on OE specifications, different makes have different steering and suspension systems and thus settings for correct handling.

Beware – there are many opinions on the so called "Black Art" and if you ask me, I'll give you mine!

Alignment settings must take into account the route and tyre wear you experience. High cambered roads or a lot of city driving require settings at the more extreme end of the range.



Prime Mover

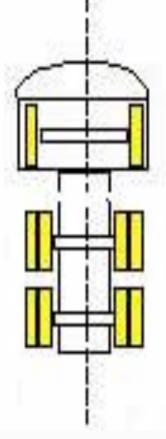
Camber

L -0 to- ½, R +1/2 to +1 **Castor** Usually bet 2 and 4 deg, L should be ½ -1 deg more **Toe** 0 to1 mm/m in (check OE)

Drive tracking

Front axle straight, Rear 2mm/m tracking down (left)

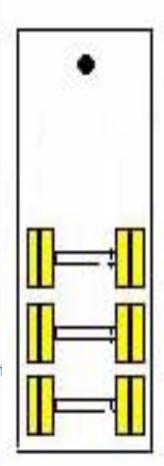
Toe in or out should be close to 0 (+/-1mm/m)

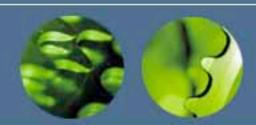


Trailer

Generally all should be tracking at zero, parallel to the centre line

Toe in /out 0 (+/- 2 acceptable)






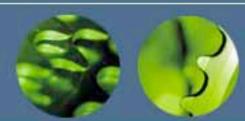
Rotation:

- Has to be done to achieve even wear and thus max km life. due to influences beyond our control
- To some extent, has to work in with your business and maintenance practice, when how often what labour etc.

Ideally:

Steer at every 25 % of life side to side no need to turn on the rim unless some abnormal wear/influence dictates it.

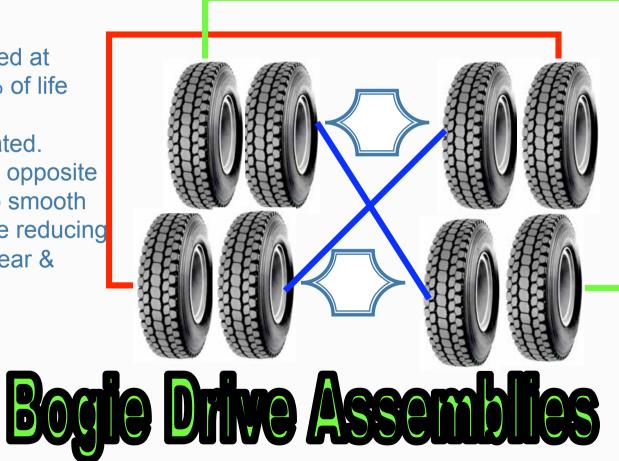


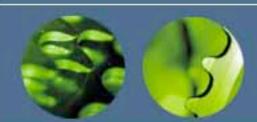


Rotation:

Ideally: Drive rotated at every 25 % of life

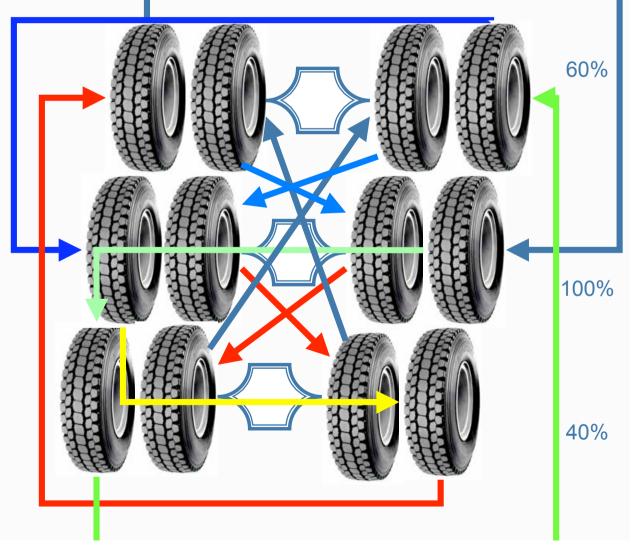
Cross rotated. (tyre run in opposite direction to smooth out heel/toe reducing Irregular wear & noise

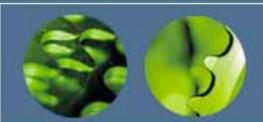




Rotation:

- Trailer got to be kidding?
- Wear: Approx: Middle 100%, rear 40%, front 60%
- ... why throw your middle axle out at half worn due to diagonal wear – they likely would never have got that way with a couple of rotations. Do them when you do brake checks and other trailer adjustments.
- Diagonally again, front to middle, Middle to rear, Rear to front
- Ideally rotate at 25% of wear again. But hey, one rotation better than none!





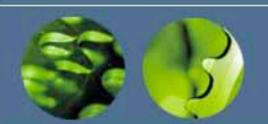
Maintenance systems / practice / planning

- A system that can manage intervals for
 - Visual tyre wear check
 - pressure check
 - Rotation
 - alignment (once per yr or when abnormal wear is seen).
- Track costs, tyre purchase, Rotation, damages, repairs
- How:
- 1/ **By your tyre supplier** B-fleet type reporting on purchases vs km by vehicle (simple yet effective).

- internet based – easy access, can bring up purchases / service work done by vehicle. Reports can be emailed automatically.

- 2/ **DIY set up a spreadsheet** -is not that hard, but getting data and tracking tyre movements accurately in a larger fleet is very hard,
- 3/ **Purchase a system**. A few mining oriented systems that are quite complex, but can track tyre life from purchase to retread to disposal. Also they can be set to alert when maintenance is due. Some tyre suppliers will have a system on offer. The big global companies have various systems they offer throughout the world, and development is on-going.

Bridgestone have systems that are being designed to go hand in hand with data collection and pressure transmitter devices.

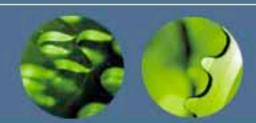


http://www.bfleet.com.au/

Bridgestone were the first company in Australia able to offer transport operators direct access to their own fleet tyre data live and on-line.

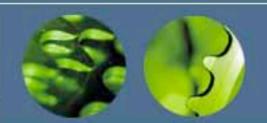
Have a look at the site, there are some forms to help you DIY also.





Tyre life management

- Many different opinions/options depending on tyre supplier, operation, and size compatibility
 - Run-out to retread, case trade vs. case disposal. what about regrooving?
 - Consider also environmental responsibility
- cost reduction by use of retreads vs possible increase in damages cost –weigh up.
 - Cost of trailer halves! (saves 25% tyre cost on B-double)
 - Cost of increased damage? Failure rate minimised by good cases and managing repairs. (\$4700 save vs \$1000?)



- Pressure monitoring and New technology.
- A good deal of tyre management is simple pressure checking.
 - Saves loss of a tyre and potential damage if a puncture is detected.
 - Reduces early tyre removal due to irregular wear.
 - New Technology
 - TPMS for Trucks
 - coming out in the market
 - no longer need to unscrew valve caps and use pressure gauges! save 30 seconds tyre in actual labour
 - Calculates COLD pressures pressure transducers mounted to the rim measure both pressure and temp and give a compensated cold pressure.
 - Consider hot/cold pressure differences.
 - Many pressures are measured at the correct setting (typical 120psi steer, 100psi drive 100 trailer) but are actually running 5 to 10% lower in actual cold pressure, because a summer hot day and trucks sitting in the sun end up reading that much more doe to temperature/pressure increase. Make sure you take this into account in summer!



Standard Tire Sensor



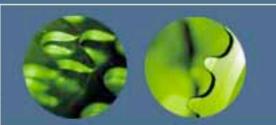
SmartWave Display



Wireless Gateway Receiver



Maintenance Hand-Tool



ATA Commercial Vehicle Wheel Security Code of Practice.

- ATA and fleet managers, tyre suppliers have spent a lot of time drafting this code of practice to give safe work guidelines to fitting of wheels. Since you are all going to be doing a lot more tyre rotations, you should get a copy once it is printed !
- It is a serious matter, because wheels have a possibility of coming loose because they are not torqued correctly and re-checked after fitting.
- Large round black things rolling down the road not attached to trucks, *tend to create some problems!*

2007 Technical and Maintenance C o n f e r e n c e





NEW TYRE DEVELOPMENTS -OPERATOR EXPERIENCE.

- CHANGE IS THE CHALLENGE.
- INVESTMENT DELIVERS RESULTS.
- MEASUREMENT OF RESULT THEN
 IMPLEMENTATION / PROMOTION
- MULTIPLYING THAT RESULT IN THE FLEET TO DELIVER PROFIT.



OPERATORS HAVE UTILISED.

- LOWER CENTRE OF GRAVITY.
- INCREASED LOAD CARRYING CAPACITY.
- IMPROVED ROLLING RESISTANCE.
- FUEL SAVINGS. 5% + 12%
- INCREASED KM's .100%



EQUIPMENT ADVANCES

- HEAVIER COMBINATION WEIGHTS
- HIGHER AVERAGE SPEEDS
- HIGHER HORSEPOWER
- LOWER LOAD HEIGHTS
- IMPROVED SAFETY
- IMPROVED POLLUTION MANAGEMENT



OPERATOR EXPERIENCE

- EVERYONE WILL HEAR ABOUT THE NEW TYRE THAT DID NOT PERFORM TO REQUIRMENTS.
- WHEN A NEW TYRE WORKS OPERATORS TEND TO KEEP IT QUIET AS THAT GIVES THEM THE COMPETITIVE EDGE.



PROBLEMS AND IMPROVEMENTS THE BIGGEST PROBLEM IS:

- SALESMAN DON'T QUALIFY THE CUSTOMER FOR THE REQUIREMENT.
- FUEL EFFICIENCY TYRE LIFE
- TYRES ARE A COMPROMISE.
- DO THE RESEARCH



NITROGEN INFLATION

- TEMPERATURE IS THE BIGGEST KILLER OF TYRES.
- 15% REDUCTION IN RUNNING
 TEMPERATURE
- 22% INCREASE IN TYRE LIFE



NITROGEN INFLATION A REDUCTION IN TEMPERATURE.

- IMPROVES ROLLING RESISTANCE
- INCREASES FUEL EFFICIENCY 3-5%.
- GUARANTEES "AIR" QUALITY



RETREAD PERFORMANCE LAST 25 YEARS

- REDUCED RUNNING TEMPERATURES
- 100% IMPROVEMENT IN KM's
- INLINE WITH THE NEW TYRE
 DEVELOPMENTS- LOW PROFILE
- DEEP TREADS



RETREAD PERFORMANCE

- FUEL EFFICIENCY 5%+
- APPEARANCE SAME AS NEW
- INCREASED RETREADABILITY



DEVELOPMENTS.

GLOBALLY

- BRIDGESTONE AMERICA BUYS
 BANDAG FOR MORE THEN \$1 BILLION
 U.S
- MICHELIN BUYS OLIVER FOR \$69
 MILLION




DEVELOPMENTS

- THE 3 BIG PLAYERS MICHELIN , GOODYEAR , BRIDGESTONE.
- ALL IDENTIFIED THE FUTURE IS RECYCLE A PREMIUM CASE AND RETREAD QUALITY IS CRITICAL.
- THEY NEED TO OWN , CONTROL AND INVEST IN THE RETREAD GLOBALLY



EQUIPMENT DEVELOPMENTS NON DESTRUCTIVE INSPECTION





EQUIPMENT DEVELOPMENTS. FULLY COMPUTERISED AUTOMATIC LATHES





COMPUTERISED BUILDERS







COMPUTERISED AUTOCLAVES- OVENS







THE FUTURE IS POSITIVE FOR TRUCK TYRE TECHNOLOGY

OPPORTUNITY: WE NEED OPERATORS CONTINUAL INVESTMENT.

